

# St Norbert College

# 11 ATAR PHYSICS

Unit 2 - Linear Motion and Forces

Task 10: Topic Test

**Assessment type:** Tests and Examinations Year weighting: 6%

Student name:	
TOTAL	/ 50

### Time allowed for this paper

Working time for paper: fifty (50) minutes

## Materials required/recommended for this paper To be provided by the supervisor

This Question/Answer Booklet Formulae and Data Booklet

#### To be provided by the candidate

Standard items: pens (blue/black preferred), pencils (including coloured), sharpener,

correction tape/fluid, eraser, ruler, highlighters

Special items non-programmable calculators approved for use in the WACE

examinations, drawing templates, drawing compass and protractor

#### Important note to candidates

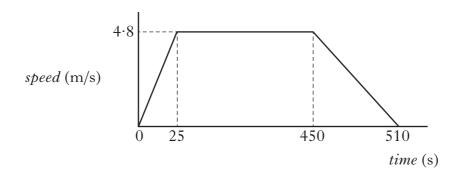
No other items may be taken into the examination room. It is **your** responsibility to ensure that you do not have any unauthorised notes or other items of a non-personal nature in the examination room. If you have any unauthorised material with you, hand it to the supervisor **before** reading any further.

## Question 1 (7 marks)

In a rowing event a boat moves off in a straight line.



(a) A graph for the boat's motion is shown.



(i) Calculate the acceleration of the boat during the first 25 s.

(2 marks)

(ii) Describe the motion of the boat between 25 s and 450 s.

(1 mark)

(b)			
	(i)	Calculate the total distance travelled by the boat.	(2 marks)

(2 marks)

(ii) Calculate the average speed of the boat.

Question 2 (6 mark)

A diver of height 1.80 m has his centre of gravity (C of G) 1.00 m above his feet when standing on the springboard. Fig. 1.1 illustrates the diver leaving the springboard, moving upwards and then entering the water.

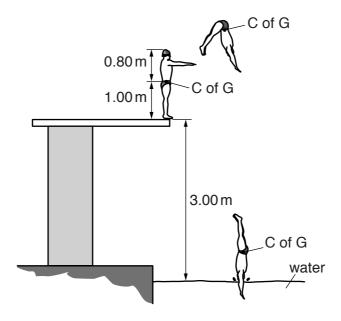


Fig. 1.1 (not to scale)

The diver leaves the springboard with an upward velocity of  $5.6 \text{ m s}^{-1}$ . The take-off point on the board is 3.00 m above the water.

Assume that the centre of gravity (C of G) of the diver remains at the same position within the diver throughout the dive and ignore air resistance.

(a) Determine the maximum height of his centre of gravity above the water. (2 marks)

Determine the speed at which the diver's head reaches the water.

(b)

(2 marks)

(c)	Determine the time the diver is in the air, between leaving the springboard and reaching the water.	his head (2 marks)

Question 3 (7 marks)

(a) Fig. 2.1 shows a jet aircraft preparing for take-off along a horizontal runway. The engine of the jet is running but the brakes are applied. The jet is not yet moving.



Fig. 2.1

On Fig. 2.1 draw an arrow to show each of the following forces acting on the jet:

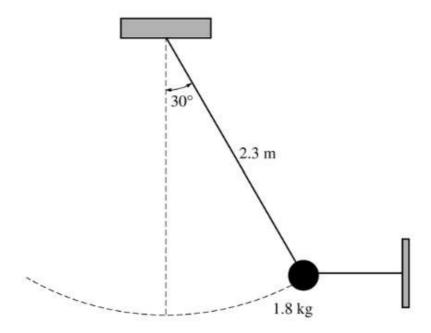
(2 marks)

- (i) the weight of the jet (label this W)
- (ii) the force produced by the engine (label this T)
- (iii) the total force exerted by the runway on the jet (label this F).
- (b) The brakes are released. The maximum force produced by the engine is 28 kN. The take-off speed of the jet is 56 m s<sup>-1</sup>. The mass of the jet is 6200 kg.
  - (i) Calculate the minimum distance the jet travels from rest to the point where it takes off. (3 marks)

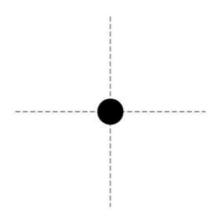
(11)	Explain why the runway needs to be longer than the distance calculated in (iii) (2 m	

Question 4 (10 marks)

A simple pendulum consists of a bob of mass 1.8 kg attached to a string of length 2.3 m. The pendulum is held at an angle of  $30^{\circ}$  from the vertical by a light horizontal string attached to a wall, as shown below.



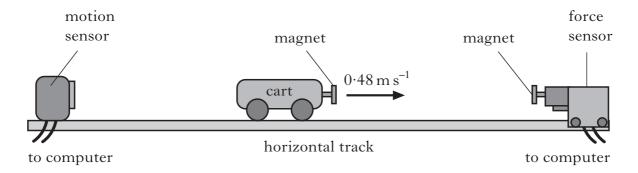
(a) On the figure below, draw a free-body diagram showing and labelling the forces on the bob in the position shown above. (2 marks)



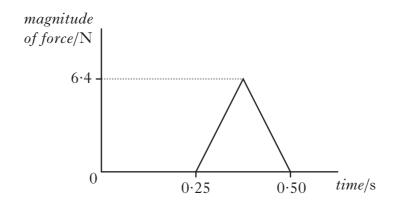
	S	
(b)	Calculate the tension in the horizontal string.	(4 marks)
(c)	The horizontal string is now cut close to the bob, and the pendulum swings down Calculate the speed of the bob at its lowest position.	wn. (4 marks)
		(Timamo)

Question 5 (5 marks)

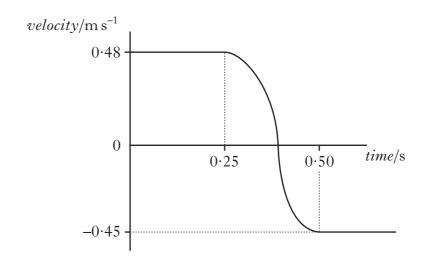
An experiment is set up to investigate the motion of a cart as it collides with a force sensor.



The cart moves along the horizontal track at 0.48 m s<sup>-1</sup> to the right. As the cart approaches the force sensor, the magnets repel each other and exert a force on the cart. The computer attached to the force sensor displays the following force-time graph for this collision.



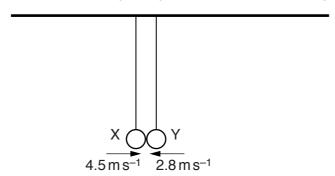
The computer attached to the motion sensor displays the following velocity-time graph for the cart.



(a)	Calculate the magnitude of the impulse on the cart during the collision.	(2 marks)
(b)	Determine the magnitude and direction of the change in momentum of the cart.	
(D)	betermine the magnitude and direction of the change in momentum of the cart.	(1 mark)
(c)	Calculate the mass of the cart.	(2 marks)
(0)	Calculate the mass of the cart.	(Z marks)

Question 6 (4 marks)

Two balls X and Y, are supported by long strings. This is shown in the figure below.



The balls are each pulled back and pushed towards each other. When the balls collide at the position shown in the figure above, the strings are vertical. The balls rebound in opposite directions.

The table below shows data for X and Y during this collision.

ball	mass	velocity just before collision/ms <sup>-1</sup>	velocity just after collision/ms <sup>-1</sup>
Х	50 g	+4.5	-1.8
Υ	М	-2.8	+1.4

The positive direction is horizontal and to the right.

(a)	) Use the conservation of linear momentum to determine the mass <i>m</i> of Y.	(3 marks
<b>,</b> ~	, occ incommunication of information to determine the index made in or in	, 0

(b) State and explain whether the collision is elastic. (1 mark)

Question 7 (11 marks)

A car is travelling along a road that has a uniform downhill gradient, as shown in Fig. 2.1.

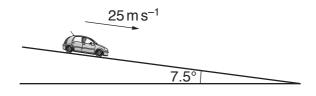


Fig. 2.1

(a) The car has a total mass of 850 kg. The angle of the road to the horizontal is 7.5°. Calculate the component of the weight of the car down (parallel to) the slope. (2 marks)

- (b) The car in (a) is travelling at a constant speed of 25 m s<sup>-1</sup>. The driver then applies the brakes to stop the car. The constant force resisting the motion of the car is 4600 N.
  - (i) Show that the deceleration of the car with the brakes applied is 4.1 m s $^{-2}$ . (2 marks)

(ii) Calculate the distance the car travels from when the brakes are applied until the car comes to rest. (2 marks)

(iii)	Calculate the loss of kinetic energy of the car.	(2 marks)
(iv)	the work done by the resisting force of 4600 N.	(2 marks)
(v)	The quantities in (iii) and in (iv) are not equal. Explain why these two quare not equal.	ntities (1 mark)

**End of Questions**